

SILICON TRANSISTOR 2SA1871

PNP SILICON TRIPLE DIFFUSED TRANSISTOR FOR HIGH-SPEED HIGH-VOLTAGE SWITCHING

The 2SA1871 is a transistor developed for high-speed high-voltage switching and is ideal for use in switching elements such as switching regulators and DC/DC converters.

FEATURES

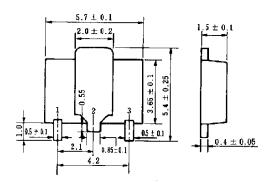
- New package with dimensions in between those of small signal and power signal package
- · High voltage
- · Fast switching speed
- · Complementary transistor with 2SC4942

QUALITY GRADES

Standard

Please refer to "Quality Grades on NEC Semiconductor Devices" (Document No. C11531E) published by NEC Corporation to know the specification of quality grade on the devices and its recommended applications.

PACKAGE DRAWING (UNIT: mm)



Electrode connection

- 1: Emitter
- 2: Collector
- 3: Base

ABSOLUTE MAXIMUM RATINGS (Ta = 25°C)

Parameter	Symbol	Conditions	Ratings	Unit
Collector to base voltage	Vcво		-600	V
Collector to emitter voltage	VCEO		-600	V
Emitter to base voltage	VEBO		-7.0	V
Collector current (DC)	Ic(DC)		-1.0	Α
Collector current (pulse)	IC(pulse)	PW ≤ 10 ms, duty cycle ≤ 50 %	-2.0	Α
Total power dissipation	Рт	$7.5~\text{cm}^2\times0.7~\text{mm}$ ceramic board used	2.0	W
Junction temperature	Tj		150	°C
Storage temperature	T _{stg}		−55 to +150	°C

The information in this document is subject to change without notice. Before using this document, please confirm that this is the latest version. Not all devices/types available in every country. Please check with local NEC representative for availability and additional information.



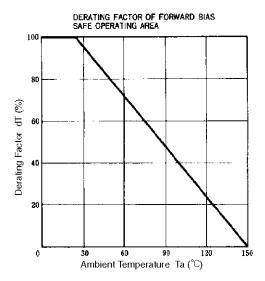
ELECTRICAL CHARACTERISTICS (Ta = 25°C)

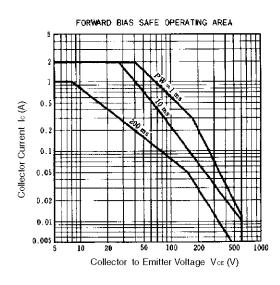
Parameter	Symbol	Conditions MIN.		TYP.	MAX.	Unit
Collector cutoff current	Ісво	V _{CB} = -600 V, I _E = 0			-10	μΑ
Emitter cutoff current	ІЕВО	V _{EB} = -7.0 V, I _C = 0			-10	μΑ
DC current gain	h _{FE1}	Vce = -5.0 V, Ic = -0.1 A 30		60	120	-
DC current gain	h _{FE2}	VcE = -5.0 V, Ic = -0.5 A	5	20		-
Collector saturation voltage	V _{CE(sat)}	$I_{C} = -300 \text{ mA}, I_{B} = -60 \text{ mA}$		-0.3	-1.0	V
Base saturation voltage	V _{BE(sat)}	$I_{C} = -300 \text{ mA}, I_{B} = -60 \text{ mA}$		-0.85	-1.2	V
Gain bandwidth product	f⊤	VcE = -10 V, IE = 50 mA		30		MHz
Output capacitance	Cob	V _{CB} = −10 V, I _E = 0, f = 1.0 MHz		40		pF
Turn-on time	ton	Ic = -0.5 A, $Vcc = -250 V$		0.1	0.5	μs
Storage time	tstg	$I_{B1} = -I_{B2} = -0.1 \text{ A},$ $R_L = 500 \Omega,$		3.5	5.0	μs
Fall time	tf	1 IL — 300 \$2,		0.1	0.5	μs

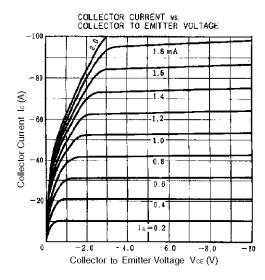
hfe CLASSIFICATION

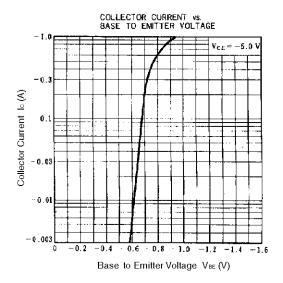
Marking	GA1	GA2	GA3	
h _{FE1}	30 to 60	40 to 80	60 to 120	

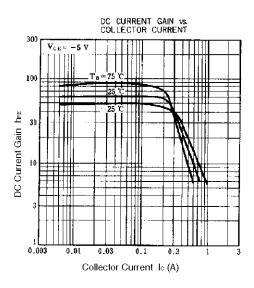
TYPICAL CHARACTERISTICS (Ta = 25°C)

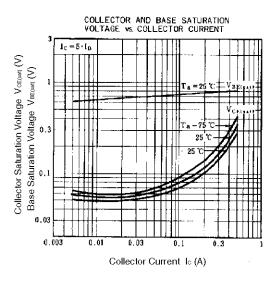


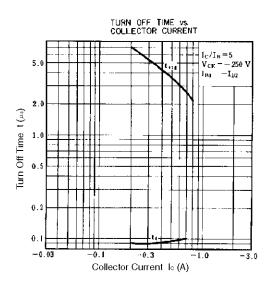


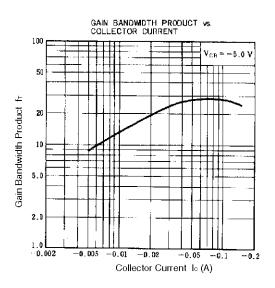






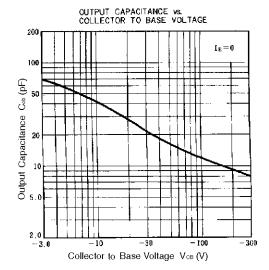






3







[MEMO]

- The information in this document is current as of July, 2001. The information is subject to change
 without notice. For actual design-in, refer to the latest publications of NEC's data sheets or data
 books, etc., for the most up-to-date specifications of NEC semiconductor products. Not all products
 and/or types are available in every country. Please check with an NEC sales representative for
 availability and additional information.
- No part of this document may be copied or reproduced in any form or by any means without prior written consent of NEC. NEC assumes no responsibility for any errors that may appear in this document.
- NEC does not assume any liability for infringement of patents, copyrights or other intellectual property rights of
 third parties by or arising from the use of NEC semiconductor products listed in this document or any other
 liability arising from the use of such products. No license, express, implied or otherwise, is granted under any
 patents, copyrights or other intellectual property rights of NEC or others.
- Descriptions of circuits, software and other related information in this document are provided for illustrative
 purposes in semiconductor product operation and application examples. The incorporation of these
 circuits, software and information in the design of customer's equipment shall be done under the full
 responsibility of customer. NEC assumes no responsibility for any losses incurred by customers or third
 parties arising from the use of these circuits, software and information.
- While NEC endeavours to enhance the quality, reliability and safety of NEC semiconductor products, customers
 agree and acknowledge that the possibility of defects thereof cannot be eliminated entirely. To minimize
 risks of damage to property or injury (including death) to persons arising from defects in NEC
 semiconductor products, customers must incorporate sufficient safety measures in their design, such as
 redundancy, fire-containment, and anti-failure features.
- NEC semiconductor products are classified into the following three quality grades:
 - "Standard", "Special" and "Specific". The "Specific" quality grade applies only to semiconductor products developed based on a customer-designated "quality assurance program" for a specific application. The recommended applications of a semiconductor product depend on its quality grade, as indicated below. Customers must check the quality grade of each semiconductor product before using it in a particular application.
 - "Standard": Computers, office equipment, communications equipment, test and measurement equipment, audio and visual equipment, home electronic appliances, machine tools, personal electronic equipment and industrial robots
 - "Special": Transportation equipment (automobiles, trains, ships, etc.), traffic control systems, anti-disaster systems, anti-crime systems, safety equipment and medical equipment (not specifically designed for life support)
 - "Specific": Aircraft, aerospace equipment, submersible repeaters, nuclear reactor control systems, life support systems and medical equipment for life support, etc.

The quality grade of NEC semiconductor products is "Standard" unless otherwise expressly specified in NEC's data sheets or data books, etc. If customers wish to use NEC semiconductor products in applications not intended by NEC, they must contact an NEC sales representative in advance to determine NEC's willingness to support a given application.

(Note)

- (1) "NEC" as used in this statement means NEC Corporation and also includes its majority-owned subsidiaries.
- (2) "NEC semiconductor products" means any semiconductor product developed or manufactured by or for NEC (as defined above).

M8E 00.4